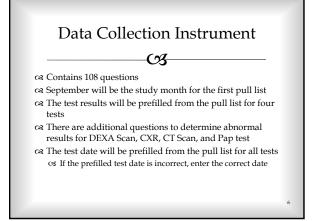
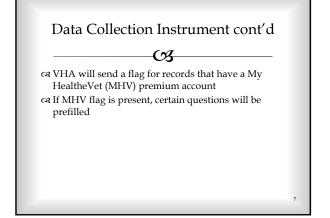
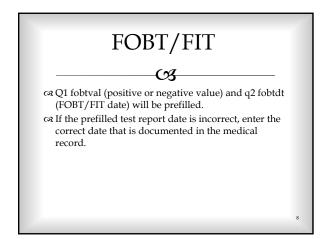
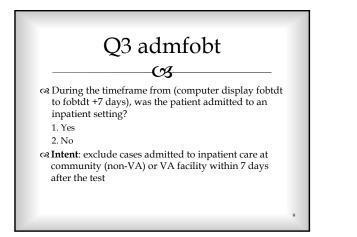


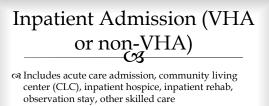
C3			
Mnemonic	Description		
Ctr20	% of Normal Test Results Compliant with Directive		
Ctr21	% of Abnormal Test Results Compliant with Directive		
Ctr22	% of ALL Test Results Compliant with Directive		
Ctr23	% of ALL Test Results Communicated within 30 Days of Test Report		
147-11 - 1	2 DACs and exit report to facilities.		











☞ Suggested data sources: admission notes, CLC notes, discharge summary, EADT, ED record, non-VA care coordination notes, scanned notes, social worker notes

# Q4 AFOBTACT

CN During the timeframe from (computer display fobtdt to fobtdt + 7 days), did the ordering provider document the positive FOBT/FIT result required action?

 Yes, provider documented test result required action
 No, provider documented test result did not require action

99. NO documentation that the test result required action

11

# Q4 AFOBTACT

C R In order to answer this question, it is necessary to determine the VHA provider that ordered the most recent FOBT/FIT entered for FOBTDT

CR Ordering provider = physician/APN/PA or pharmacist that ordered the test or a physician/APN/PA that is part of the same service/clinic (e.g., primary care physician orders the test and patient sees the primary care clinic PA). Per local VAMC policy, a registered nurse (RN) may be authorized to order certain lab tests.

#### Some examples of test result actions

ৰেStarting treatment/medication ৰেChanging treatment/medication ৰেReferral/consult to any health care professional ৰেFollow up test ৰেRepeat test ৰেPatient education/counseling

# Description Color 4. A cation must be linked to the positive FOBT/FIT 4. A cation does not need to be implemented (e.g. the action does not need to be implemented (e.g. the action ter select value 1. 4. Paese read the response options and answer accordingly. 4. B there is no documentation regarding whether action is required for the positive FOBT/FIT result, select value 9.

#### Positive FOBT/FIT Requiring Action (q5 afobtcom)

GR During the timeframe from (computer display fobtdt to fobtdt + 30 days), was the positive FOBT/FIT result communicated to the patient by one of the following methods?

- Face to face encounter Documentation of discussion of results within patient visit in the progress note is required.
   Certified letter
- Callebration relation of the clinic based video encounter between the patient and provider.
- ্য Telephone
- Secure messaging is a confidential message functionality of My HealtheVet similar to email between patient and provider for nonurgent matters.

   Yes 2. No

# Q5 afobtcom Guidelines

ন্থAbstraction guidelines differ from communication of normal result or abnormal result not requiring action

**WHA Guideline information:** While this question looks for communication of abnormal test results up to 30 days after the abnormal test, VHA requires communication of abnormal test results requiring action within 7 days of the report.

#### Some examples of acceptable documentation

© Statements indicating test results were reviewed with the patient

GR Notations in the care plan that medications/treatments/interventions/ consults were initiated/changed based on test results

G Statements indicating the treatment plan was not altered or patient should continue with the current regimen based on test results

17

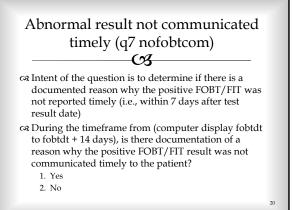
15

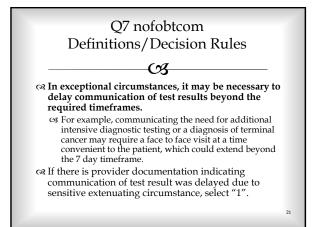
# Who May Communicate Results

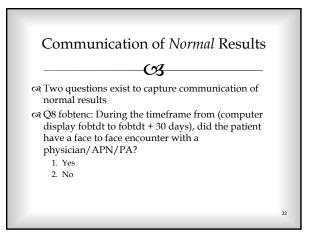
# Q6 afobtcomdt

ন্থে Enter the **earliest** date the FOBT/FIT result was communicated to the patient.

- column and the original states of the particular of the positive FOBT/FIT result to the patient, enter the date of the earliest attempt.
- C% If the date the encounter occurred is different than the date the note was signed, use the encounter date found in PCE Outpatient Encounter or the date the note was started.
- Entry of the correct date is essential to accurately reflect performance measurement.
- Res Suggested Data Sources: PCE Outpatient Encounter, clinic notes, progress notes



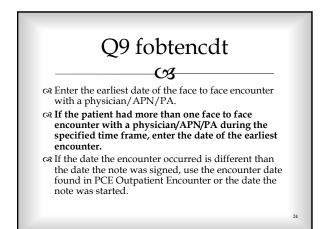


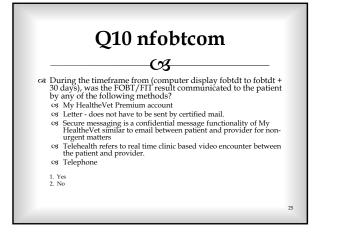


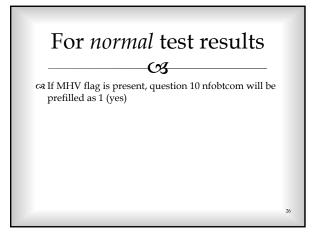
#### Definitions/Decision Rules Q8 fobtenc


- G If there is medical record documentation that the patient had a face to face encounter with a physician/APN/PA during the specified time frame, enter value 1.
- **cR Please Note:** The encounter should be with a provider from the same specialty as the ordering provider (e.g. member of the team or a covering provider). If the encounter is with a provider with a different specialty than the ordering provider (e.g. ordering provider is primary care and encounter provider is psychiatry), there should be documentation regarding the test result in order to select 1 for this question.

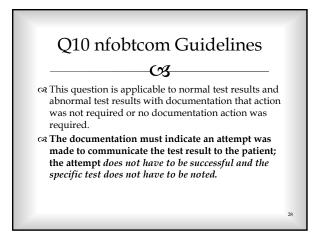
23

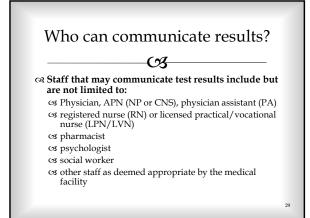


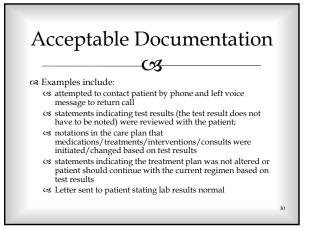






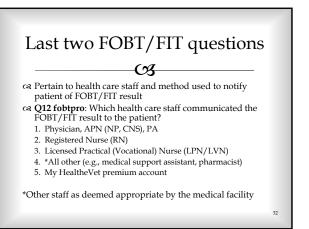


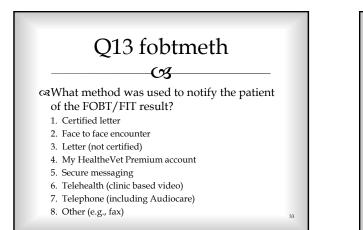


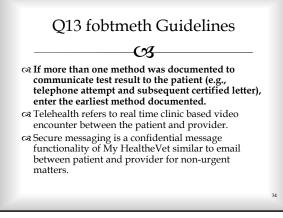


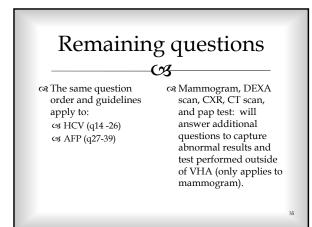
# Q11 nfobtcomdt

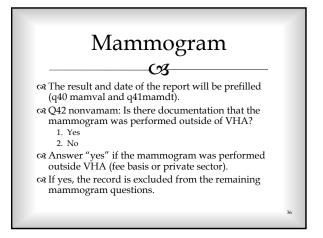
- G If there is more than one attempt to communicate the FOBT/FIT result to the patient, enter the date of the earliest attempt.





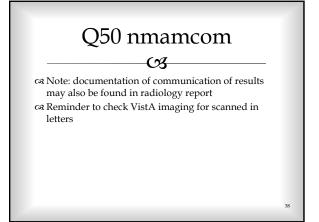


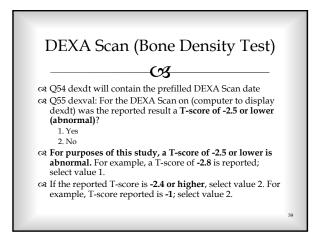


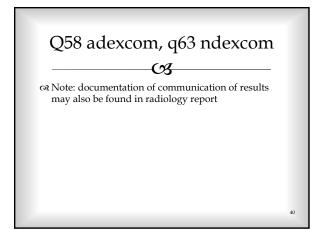


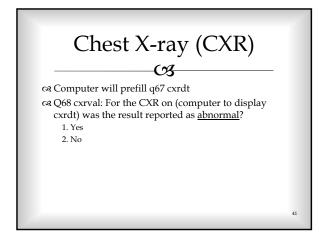
# Q45 amamcom

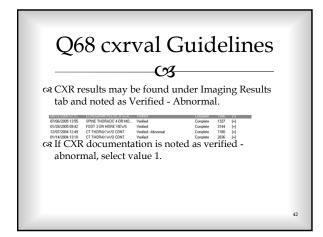
- ন্থ Note: documentation of communication of results may also be found in radiology report
- C Additional examples include interventions/consults that were initiated based on test results such as breast ultrasound done immediately following a suspicious mammogram or patient was referred for biopsy after an abnormal mammogram





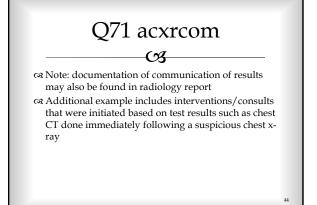


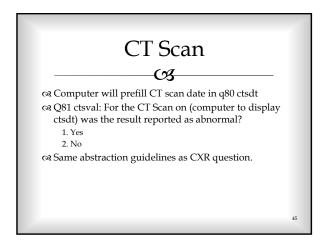


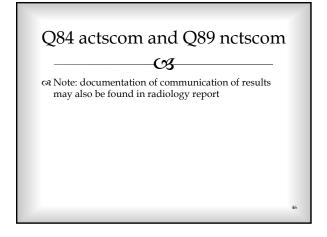


### Q68 CXR Guidelines cont'd

- CR Abnormal results may also be documented using Equivalent Radiology codes 1001 – Significant abnormality attention needed or 1003 – Possible malignancy. If either code is documented, select value 1.
- त्व If there is NO documentation indicating the results were abnormal, select value 2.







# Pap Test – last section of questions

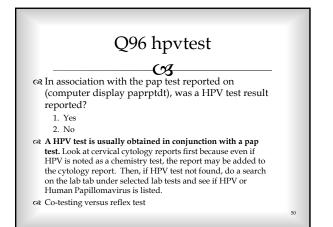
#### ব্থে Computer will prefill the date the pap test was collected (Q93 papdt) ব্যে If the date is incorrect, please enter the correct collection date

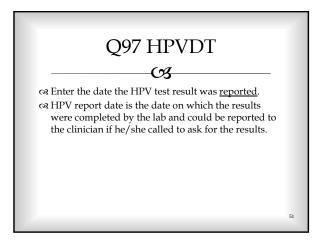
ন্থে Q94 paprptdt: Enter the date of the pap test <u>report</u>. ন্থে **Suggested data source:** pathology reports CSE
(3) For the pap test reported on (computer display paprptdt), was the result reported as abnormal (or one of the following)?
(3) atypical squamous cells of undetermined significance (ASCUS)
(3) atypical squamous cells cannot exclude a high-grade squamous intraepithelial lesion
(3) low grade squamous intraepithelial lesions, high grade squamous intraepithelial lesion
(4) squamous cell carcinoma
(5) squamous cell carcinoma
(6) squamous cell carcinoma
(7) squamous cell carcinoma
(8) adenocarcinoma
(9) adenocarcinoma
(1) Yes
(2) No

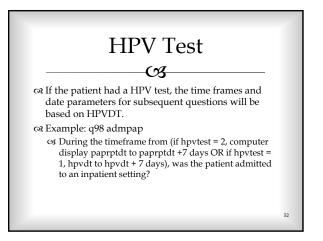
Q95 papval

# Q95 papval Guidelines

- © For the purposes of this study, abnormal pap test results include documentation that the result was 'abnormal' or any of the results noted on the previous slide.
- ca If the Pap test results are reported as abnormal or one of the descriptions listed, select value 1.
- ∝ If the Pap test results are reported as normal or negative, select value 2.







Mnemonic	Description	Measure Decision Rules
ctr20	Normal Test Results Compliant with Directive	Denominator: Normal Test Results Numerator: • MHV Premium Account; OR • Documentation test results were communicated within 14 days of report
ctr21	Abnormal Test Results Compliant with Directive	<ul> <li>Denominator: Abnormal Test Results</li> <li>Numerator:</li> <li>Documentation test results were communicated within 7 days of the report; OR</li> <li>Documentation in the record that no action is required AND one of the following: <ul> <li>documentation test results were communicated within 14 days of report</li> <li>MHV Premium Account</li> <li>F2F visit within 14 days; OR</li> </ul> </li> <li>Documentation in the record that the test result is sensitive and documentation in the record of test result within 14 days at a F2F appointment</li> </ul>

Compliant with Directive         and denominators           ctr23         All Test Results Communicated         Denominator: All test results           Numerator: Documentation test result	ctr22		Composite of ctr20 and ctr21numerators
Communicated within 30 days of were communicated within 30 days of			and denominators
	ctr23	Communicated within 30 days of	Numerator: Documentation test results were communicated within 30 days of

# Wrap Up

R Pull List will be sent to Quality Insights on November 5

 $\operatorname{cs}\operatorname{DACs}$  and Exit Report will be provided to facilities

